

Tet. 03 8662 6600 Fax. 03 9639 8936 Add. Emirates House, Level 8 251-257 Collins St Melbourne VIC 3000 Email. info@mhpn.com.au Web. mhpn.org.au









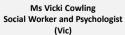
Dr Konrad Kangru GP (Qld) **Tonight's panel**



Prof Kay Wilhelm Psychiatrist (NSW) Mr Greg Roberts Social Worker / Bereavement Counsellor (Vic)

Facilitator







A/Prof Moira O'Connor Psychology Academic (WA)

Ground Rules



To help ensure everyone has the opportunity to gain the most from the live webinar, we ask that all participants consider the following ground rules:

- Be respectful of other participants and panellists. Behave as if this were a face-to-face activity.
- Post your comments and questions for panellists in the 'general chat' box. For help with technical issues, post in the 'technical help' chat box. Be mindful that comments posted in the chat boxes can be seen by all participants and panellists. Please keep all comments on topic.
- If you would like to hide the chat, click the small down-arrow at the top of the chat box.
- Your feedback is important. Please complete the short exit survey which will appear as a pop up when you exit the webinar.





Through an exploration of grief and depression, the webinar will provide participants with the opportunity to:

- Describe the difference between complicated grief and depression
- Implement key principles of providing an integrated approach in the early identification of complicated grief
- Identify challenges, tips and strategies in providing a collaborative response to assisting people experiencing complicated grief after a significant loss.





GP Context

- Usual carer for Dorothy over several years
 - Probably was also Arthur's GP
 - Watch out for guilt, transference and counter-transference
- Has watched her progress over that time
 - Initial grief response but Rheumatoid Arthritis since
- Knows Dorothy very well
 - Often difficult to notice subtle changes over time
- May not be suspecting Major Depressive Disorder
 - Revelation that Dorothy "just doesn't want to be here anymore" a major alarm
- Will remain central to ongoing care co-ordination



General Practitioner Perspective



Practicalities of Care for GP

- Dorothy is eligible for GP Mental Health Care Plan (1)
 (MBS Items 2700,2701,2715,2717)
- Simple grief should not be a disorder
- Adjustment Disorder (F43.2) and Recurrent Depressive Disorder (F33) both valid ICD-10 diagnoses (2)
 - K10, DASS both entirely appropriate initial assessment tools
- Suicidality must be assessed
 - Intent, access to means, previous attempts, supports
 - May need Involuntary Mental Health Assessment
- 1. <u>http://www9.health.gov.au/mbs/fullDisplay.cfm?type=note&q=A45&qt=noteID&criteria=2715</u>
- 2. http://apps.who.int/classifications/icd10/browse/2016/en#/F30-F39





General Practitioner Perspective

What to do?

- Pharmacotherapy?
 - Very cautious about sedatives or anxiolytics
 - SSRI might have a role but needs time
- Psychologist referral?
 - Completely appropriate but not for acute care
 - May be able to access online resources in interim
- Psychiatrist input?
 - Definitely indicated when concerned about suicide
 - Inpatient or Outpatient, Voluntary or Involuntary



Psychiatrist Perspective

What would be issues for me?

- What was her personality style, general and under stress?
- What was her marriage like over time? Before Hb's death? Any marital problems (i.e. other reasons for prolonged grief)?
- What about previous health? Has she definitely got RA? Is it well controlled? On prednisone? Other autoimmune conditions?
- Any Hx depression or bipolar disorder in her/family?
- What has she been doing (social interaction/exercise) in past 7 years? When did things change?

GP and daughter both know her well and are concerned





Psychiatrist Perspective



What is the trajectory?

- Initially doing well but now depressed (illness factors, growing isolation, realisation)
- Depressed all along (personality style, difficulty coping, being in new role)
- Depressed all along now much worse




Psychiatrist Perspective



Context for trajectory

Age	Life events	Comments	Medical Hx
0-5	Raised on farm, youngest of 4	Sibs at school, lonely	
	Local primary	Shy, average student	
5-12			
	Started local HS	1	Appendix out
12-16			
16	Finished school after SC		
	Met Arthur in year 10		
18	Married Arthur	'Love of my life'	
20	First child	'Busy years'	
22	2 nd child		
24	3 rd child (followed miscarriage)	Took 6 months to recover	Post natal depression
26	4 th child	1	Given ADM by GP
30	Bought house on coast near	Happy years, camping	
	parents	holidays, kids doing well, I was content	
	Father died suddenly	Cried for weeks, Mo also	
		very sad. "We comforted each other"	
	Arthur: 'health scare'		
	Mother died		
48	Arthur died	Life lost its meaning	Menopause
50	Best friend Dx breast Ca	Crying++++	Onset of Rh arthritis
50	best mend by breast ea	ci ying	Rx prednisone initially
			Worsening depression
55		1	worsening depression
	Evam	nla of time line	4
	Exam	ple of time line	





Psychiatrist Perspective

Clinical Depression

- Key features
 - ↓Self-esteem
 - Self-criticism
 - Depressed mood
- Nonspecific features
 - Insomnia
 - Libido changes
 - Fatigue
 - Anxiety
 - Poor concentration
 - Appetite/weight changes

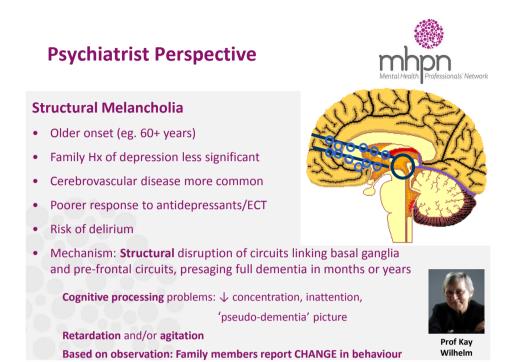


- Concerning features
 - Anhedonia
 - Amotivation
 - Nonreactive mood
 - Rumination
 - Hopeless/helplessness
 - Diurnal variation and
 - Early morning waking
 - Psychomotor retardationCognitive changes
 - Suicidality
 - Agitation
 - Psychosis

Past history of bipolar disorder/ major depression +/-panic / vascular disease/hypertension diabetes/cancer



Prof Kay Wilhelm





Suicide risk assessment

- Is she using alcohol/tobacco? analgesics? sedatives? stimulants?
- Does she have a depressive episode? panic? agitation?
- Any previous Hx of suicidality?
- When did ideas start in relationship to grief, depression?
- What does she have to live for?
- Has she plans? Has she acted on them?
- What access does she have?
- Who can she talk to?
- Is she concerned herself?







Addressing different trajectories

Trajectories	Questions	Discuss with GP
Says she initially did well, now depressed	What led to change? What type of depression? Any reversible factors? Will ADM help? Which one?	If she has a clinical depression, aim to improve symptoms to enable her to start to deal with grief counselling
Says she has been depressed since Hb's death, not resolving, may be gradually worsening	Has pattern changed over time? How's she been functioning? What does she make of this? Does she have an episode?	Ensure that what started as unresolved grief has not become depression, keep a watching brief during grief counselling
Says she has been depressed 'as long as I can remember' and Hb's death has compounded this	How has she dealt with depressive feelings in past? Has she any superimposed mental/physical conditions? Does she have an episode?	Likely to have personality style vulnerable to complicated grief; unresolved issues from past may complicate the grieving process/counselling

Social Worker Perspective

Greg's Face Value Assessment of Case

- Dorothy has a Chronic Adjustment Disorder?
- Loss of a primary reciprocal attachment figure (Arthur)
- Has lived life for 7 years without tangible connections to primary reciprocal attachment figure and has not adjusted to this (some resilience evident to survive that long?)
- Adjustment may occur through development of symbolic attachments to reciprocal attachment figure (Mikulincer & Shaver 2008) PLUS strategies for self-soothing?
- Need to manage the changed relationship to the deceased (Klass, Silverman & Nickman 1996)







Depression or Complicated Grief?

- Depression generalised lowered mood that impairs daily functioning in life
- Complicated Grief (Prolonged Grief Disorder) intrusive/unabated thoughts of deceased that impairs daily functioning of life and affects mood
- Adjustment Disorder heightened stress reaction to change/loss that brings changes in mood (depressed/anxious/combined) and affects daily functioning in life (can be acute or chronic)



Social Worker Perspective

Principles for Integrated Approach

- Thorough assessment of Dorothy K10, PHQ-9, WEMWBS, ICG (inventory of complicated grief), DIAD (diagnostic inventory adjustment disorder)
- MHCP/referral to establish relationship between GP and Allied Health Professionals
- Combined focus of 'understanding' (meaning/adjustment/reframing) and 'treatment' (symptomatology/physiological change)
- Clarification and monitoring of statement "don't want to be here" ??an expression of inability to adjust to Arthur's death (passive giving up?) OR ??actively being suicidal (active – plan to die?)









Challenges, Tips, Strategies for Dorothy

- Consistent communication pathways amongst interdisciplinary team can be challenging
- Dorothy needs to be aware of different focus of each professional and purpose of their interventions (invite Dorothy's sense of selfagency)
- Combine a willingness to understand and work with the 'functionality' of grief (as part of adjustment to change/loss), along with treatment of symptoms that impair daily living
- Assist Dorothy in establishing meaningful connections/activities in life, as it is now, rather than simply trying to return to past connections/activities, as they were then – life has changed and can never be the same as it was!





Relevant Contemporary Theories for Dorothy's Case

- Dual Process Model (DPM) (Stroebe & Schut)
- Two Track Model (Rubin)
- Continuing Bonds (Klass, Sliverman & Nickman)
- Expert Companioning (Wolfelt)
- Exquisite Witnessing (Jeffreys)



Mr Greg Roberts





The role of the General Practitioner

- Primary care and General Practitioners (GPs) have a clear role in mental health generally and in bereavement support specifically
- The role of the GP in appropriate support and referral
- Relies heavily on:
 - GPs' knowledge
 - GPs' communication and empathic listening
 - GPs' willingness to refer
- A UK study found that had little awareness of contemporary understandings of grief (Wiles et al., 2002)
- Education on dying, death and bereavement is often limited in medical schools (Breen et al., 2012; Dickenson, 2007)



Psychology Academic Perspective



- In a study of GPs, we found (O'Connor & Breen, 2014):
 - a lack of clarity
 - a lack of consistency
 - piece-meal knowledge
- Some GPs referred but others were very unwilling
- There were/are several barriers
- Focus on own ideas and experiences could lead to problems for the GP or other health professional
- Health professionals generally may emphasise their 'worst' type of loss
- Complicated or prolonged grief reactions may be more related to background factors such as relationship with the person who has died or attachment style (Lobb et al., 2010)



A/Prof Moira O'Connor



Psychology Academic Perspective

Public health model of bereavement

- The public health model of grief:
 - emphasises that most people do not need any extra support other than family or friends
 - some people need community supports
 - and a significant minority need access to a mental health professional (Aoun et al., 2012)



Psychology Academic Perspective



Complications of grief

- Prolonged grief disorder (PGD) is a more complicated form of grief
- It causes significant social and occupational impairment
- It is associated with:
 - suicidality
 - poorer health-related quality of life
 - substance abuse
 - and a reduced likelihood to seek assistance from mental health services
- It involves:
 - separation distress
 - an unrelenting yearning for the deceased
 - a sense of meaninglessness, and difficulty accepting the loss
- All of which remain elevated for 6 months or more following the loss



A/Prof Moira O'Connor





What is needed?

- Grief education needs to alert health professionals (and the community) to the range of responses
- We need to target care appropriately to those most in need, based on the complexity and persistence of grief symptoms
- We also need interventions including one-on-one but also other forms of interventions and supports



Psychology Academic Perspective



References

Aoun SM, Breen LJ, O'Connor M, Nordstrom C, Rumbold B: A public health approach to bereavement support services in palliative care. Aust N Z J Public Health 2012, 36:14–16.

Breen L, Fernandez M, O'Connor M, Pember AJ: The preparation of graduate health professionals for working with bereaved clients: an Australian perspective. Omega 2012, 66:313–332.

Dickinson GE: End-of-life and palliative care issues in medical and nursing schools in the United States. Death Stud 2007, 31:713–726.

Lobb EA, Kristjanson LJ, Aoun SM, Monterosso L, Halkett GKB, Davies A: Predictors of complicated grief: a systematic review of empirical studies. Death Stud 2010, 34:673–698.

O'Connor M, Breen LJ: General Practitioners' experiences of bereavement care and their educational support needs: a qualitative study. BMC Medical Educ 2014, 14:59.

Wiles R, Jarrett N, Payne S, Field D: Referrals for bereavement counselling in primary care: a qualitative study. Patient Educ Couns 2002, 48:79–85.



A/Prof Moira O'Connor





Q&A session

Thank you for your participation



- Please ensure you complete the *exit survey* before you log out (it will appear on your screen after the session closes). Certificates of attendance for this webinar will be issued within two weeks.
- Each participant will be sent a link to online resources associated with this webinar within one week.
- Upcoming webinars:

Working collaboratively to address the social and emotional well-being of older LGBTI people Wednesday, 27th April 2016

Working collaboratively to support students experiencing anxiety whilst completing end of high school studies Wednesday, 25th May 2016



Are you interested in leading a face-to-face network of mental health professionals in your local area?

MHPN can support you to do so.

Please fill out the relevant section in the exit survey. MHPN will follow up with you directly.

For more information about MHPN networks and online activities, visit www.mhpn.org.au



Thank you for your contribution and participation